

4. CONSOLE-50-65-230 (DV)

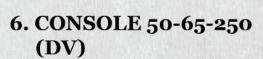


 Order Number Weight Material 	50 - 65 - 230 1 Kgs.
	1 Kgs.
• Material Di	
	ie - Cast Aluminum Alloy
Rotatable	320°

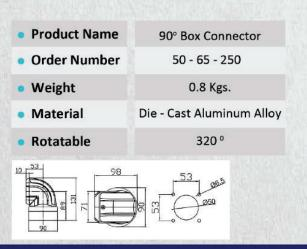
5. CONSOLE 50-65-240 (DV)













050

0

7. CONSOLE-50-65-260 (DV)



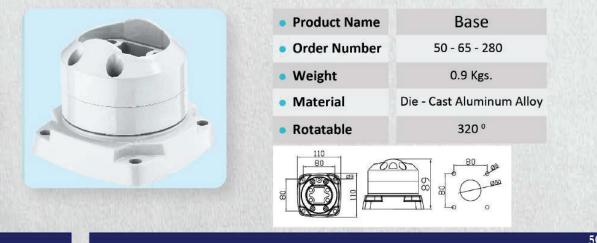
• Product Name	Horizontal wall Seat
• Order Number	50 - 65 - 260
• Weight	1.3 Kgs.
Material	Die - Cast Aluminum Alloy
• Rotatable	320°

8. CONSOLE 50-65-270 (DV)



• Product Name	Vertical Wall Seat
• Order Number	50 - 65 - 270
• Weight	1.2 Kgs.
 Material 	Die - Cast Aluminum Alloy
• Rotatable	320°

9. CONSOLE 50-65-280 (DV)



SW

10. CONSOLE-50-65-290 (DV)



Product Name	Rotating Corner
Order Number	50 - 65 - 290
Weight	0.9 Kgs.
Material	Die - Cast Aluminum Alloy
Rotatable	320°
1 ¹⁰	A

98

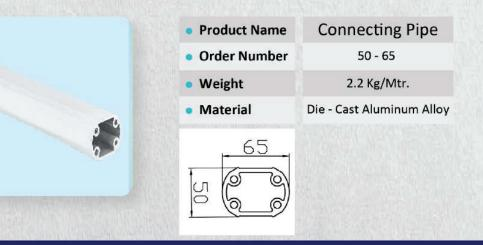


11. CONSOLE 50-65-4900 (DV)



• Product Name	Rotating Box Base
• Order Number	50 - 65 - 4900
• Weight	0.8 Kgs.
 Material 	Die - Cast Aluminum Alloy
• Rotatable	320°

12. CONSOLE 50-65-Pipe (DV)

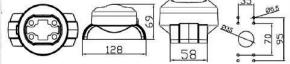


50 - 65

13. CONSOLE-50-65-2091 (DV)

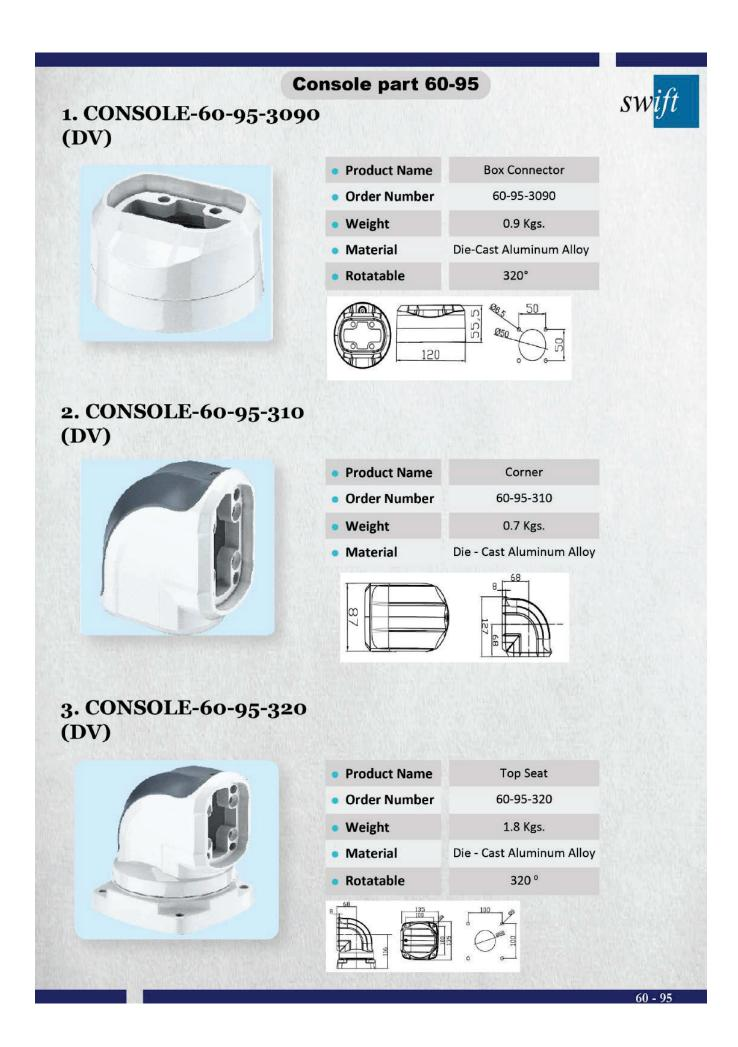


• Product Name	Narrow Box Connector
• Order Number	50 - 65 - 2091
• Weight	0.5 Kgs.
 Material 	Die - Cast Aluminum Alloy
• Rotatable	320°



50 - 65

sw<mark>ift</mark>



4. CONSOLE-60-95-330 (DV)

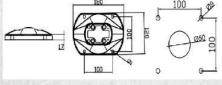


Product Name	
• Floutet Name	Intermediate Rotating Corner
• Order Number	60-95-330
• Weight	2.2 Kgs.
Material	Die - Cast Aluminum Alloy
• Rotatable	320°

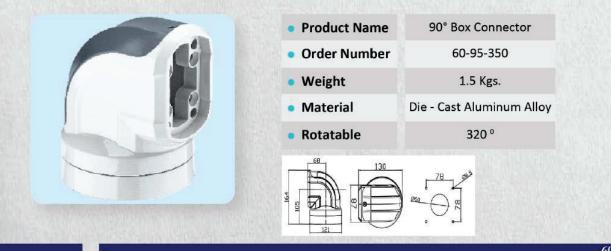
5. CONSOLE-60-95-340 (DV)



Product Name	Fixed Base
• Order Number	60-95-340
• Weight	0.6 Kgs.
• Material	Die - Cast Aluminum Alloy
100	



6. CONSOLE-60-95-350 (DV)



7. CONSOLE-60-95-360 (DV)



• Product Name	Horizontal Wall Seat
• Order Number	60-95-360
• Weight	2.9 Kgs.
Material	Die-Cast Aluminum Alloy
• Rotatable	320°

8. CONSOLE-60-95-370 (DV)



• Product Name	Vertical Wall Seat
• Order Number	60-95-370
• Weight	2.7 Kgs.
 Material 	Die - Cast Aluminum Alloy
• Rotatable	320°

9. CONSOLE-60-95-380 (DV)



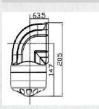
• Product Name	Base
• Order Number	60-95-380
• Weight	1.6 Kgs.
• Material	Die - Cast Aluminum Alloy
• Rotatable	320°

60-95

10. CONSOLE-60-95-390 (DV)



• Product Name	Rotating Corner
• Order Number	60-95-390
• Weight	1.9 Kgs.
 Material 	Die-Cast Aluminum Alloy
• Rotatable	320°



11. CONSOLE-60-95 Pipe (DV)





Connecting Pipe 60-95 SW

3.2 Kg/Mtr

Die-Cast Aluminum Alloy

12. CONSOLE-60-95-3091 (DV)



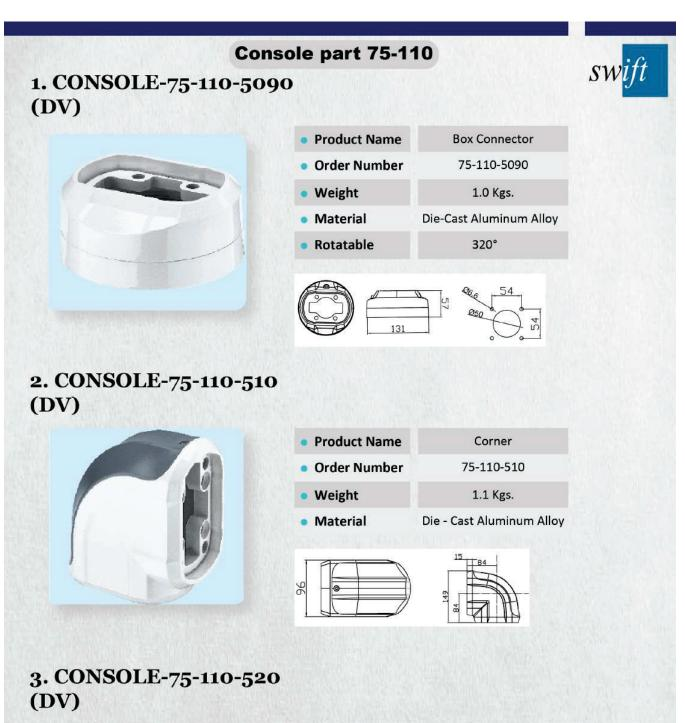
13. CONSOLE-60-95 to 50-65 (DV)

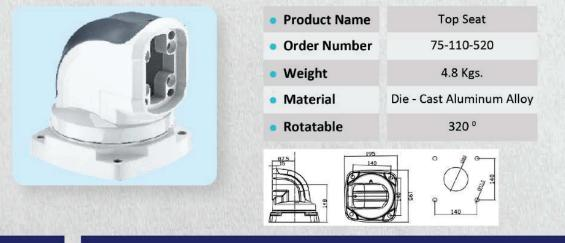




• Product Name	Small Trasfer
• Order Number	60-95 to 50-65
• Weight	0.3 Kg
 Material 	Die-Cast Aluminum Alloy
46 9 59 56 31	

60 - 95





75-110

4. CONSOLE-75-110-530 (DV)



Product Name	Intermediate Rotating Corner
• Order Number	75-110-530
• Weight	4.5 Kgs.
Material	Die - Cast Aluminum Alloy
• Rotatable	320°
	*** 170 170

SWI

5. CONSOLE-75-110-540 (DV)





6. CONSOLE-75-110-550 (DV)



7. CONSOLE-75-110-560 (DV)

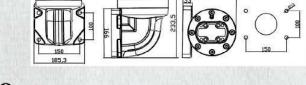


• Product Name	Horizontal Wall Seat
• Order Number	75-110-560
• Weight	5.4 Kgs.
Material	Die-Cast Aluminum Alloy
• Rotatable	320°

8.CONSOLE-75-110-570 (DV)

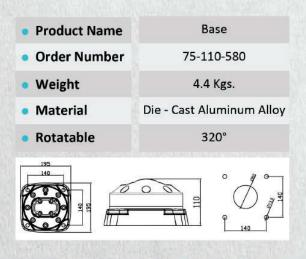


75-110-570
5.1 Kgs.
e - Cast Aluminum Alloy
320°
i



9.CONSOLE-75-110-580 (DV)







10. CONSOLE-75-110-590 (DV)



• Product Name	Rotating Corner
• Order Number	75-110-590
• Weight	4.3 Kgs.
Material	Die-Cast Aluminum Alloy
Rotatable	320°

11. CONSOLE-75-110 Pipe (DV)



• Product Name	
• Order Number	
• Weight	
 Material 	Die-

Connecting Pipe 75-110 SW

6.2 Kg/Mtr

Die-Cast Aluminum Alloy



12. CONSOLE 75-110 to 50-65 (DV)



13. CONSOLE 75-110 to 60-95 (DV)





Product Name	Big turn
Order Number	75-110 to 60-95
Weight	0.5 Kg
Material	Die-Cast Aluminum Alloy

41

